# Review-Bd.net: A website to share user experiences on different products and services.

# **Submitted By**

Md. Zahidul Islam

&

Mamun Hosen

# **Supervised By**

Dr. Mohammad Rezwanul Huq

**Department of CSE** 

East West University

**Summer 2015** 

# Review-Bd.net: A website to share user experiences on different products and services.

# By

Md. Zahidul Islam ID: 2011-1-60-018 Mamun Hosen ID: 2011-1-60-035

The project has been submitted to the Department of the Computer Science & Engineering at East West University in the partial fulfillment of the requirement for the degree of Bachelor of Science in Computer Science and Engineering.



# **EAST WEST UNIVERSITY**

September, 2015

# **DECLARATION**

The project has been submitted to the Department of the Computer Science & Engineering. East West University in the partial fulfillment of the requirement for the degree of Bachelor of Science in CSE performed by us under supervision of Assistant Professor Dr. Mohammad Rezwanul Huq, Dept. of CSE at East West University. This is also needed to certify that, the project work under the course 'Project Work (CSE-499)'. We, hereby, declare that this project has not been submitted elsewhere for the requirement of any degree or diploma or any other purposes.

Signature of the candidates	
(Md. Zahidul Islam)	(Mamun Hosen)
2011-1-60-018	2011-1-60-035

# **Letter of Acceptance**

The Project entitled **Review Website** submitted By Md. Zahidul Islam, Id: 2011-1-60-018 and Mamun Hosen, Id: 2011-1-60-035 to the department of computer Science and Engineering, East West University, Dhaka Bangladesh is accepted as satisfactory for the partial fulfillment of the of the requirement for the degree of Bachelor of Science in Computer Science and Engineeringon September 10, 2015.

# **Board of Examiners**

1. -----

Dr. Mohammad Rezwanul Huq

Assistant Professor (Project supervisor)

Department of Computer Science & Engineering

East West University, Dhaka, Bangladesh

2. -----

Dr. Shamim H. Ripon

**Associate Professor** 

(Chairperson)

Department of Computer Science & Engineering

East West University, Dhaka, Bangladesh

# Acknowledgement

First of all we would like to convey our thanks and gratitude to Almighty Allah, for his immeasurable grace and profound kindness. Today we are successful in completing our works.

We are heartily grateful to our supervisor Dr. Mohammad Rezwanul Huq, Department of Computer Science and Engineering, East West University for his continuous support and inspiration and also thankful for his kindness to complete proper report.

We are also grateful to our parents. Without their love, courage and support we would not had achieved this far.

We are also thankful to the teachers and faculty member of Computer science and Engineering Department of, East West University. For their valuable advice and our project comes true for their four years guideline.

# **Abstract**

In this project, we develop a website that is kind a blog website related to any kind of reviews like food, movies, technology etc. It is an effort to give people some idea about something that they are going to consume. We named this website Review-BD. We have used HTML5, CSS3, JavaScript and jQuery, Bootstrap for front end and PHP Codeigniter MVC framework for server end and MySQL for the database. And also we are hoping to make the site smarter in future.

# **TABLE CONTENTS**

Title  Declaration  Letter Of Acceptance  Acknowledgement  Abstract  List Of All Figures		Page No
		ii iii iv v viii
1	INTRODUCTION	1-2
1.1	Motivation	1
1.2	Purpose of the project	1
1.3	Objective	2
1.4	Outline	2
2	THE SYSTEM	3-4
2.1	User Activities	3
2.2	Admin Activities	4
3	REQUIRMENT ANALYSIS	5-18
3.1	Data Requirement	5
3.2	Physical Design	6
3.3	Use Case Diagrams	6
3.3.1	•	6
3.3.2	•	8
3.4	Activity Diagrams	10
3.4.1	, •	11 12
3.4.2 3.5	Activity Diagram For Admin Software Requirements	14
3.5.1	HTML	14
3.5.2	CSS	14
3.5.3	Bootstrap	14
3.5.4	JavaScript	14
3.5.5	jQuery	14
3.5.6		14
3.5.7	PHP(Codelgniter Framework)	15

3.5.8	Apache Server(XAMPP)	15 15
3.5.9 3.5.10	Text-Editor(Sublime-text)	15 16
3.6	MySQL Database Design	16
3.6.1	List Of All Database Tables	16
3.6.2	Admin Table	16
3.6.3	Sign up Table	17
3.6.4	Posts Table	17
3.6.5	Comments Table	18
3.6.6	Subcategories	18
3.0.0	Subcategories	10
4	DESIGN SPECIFICATION	20-30
4.1	Interface	20
4.2	User Interface	20
4.2.1	Home Page	20
4.2.2	Mobile View	21
4.2.3	Login Page	22
4.2.4	Signup Page	23
4.2.5	After Login	23
4.2.6	Profile	24
4.2.7	New Review	24
4.2.8	Category Wise Post	25
4.2.9	Full Post	25
4.2.10	Comment	26
4.2.11	Notice Board	27
4.2.12	Admin Sign in	27
4.2.13	Admin Home	28
4.2.14	Manage Users	28
4.2.15	Manage Posts	29
4.2.16	Manage Comments	29
4.2.17	Notice Post	30
5	FUTURE WORK	31
6	CONCLUSION	32
	Appendix	33-48
	REFERENCE	49

# **List of Figure**

1	Fig 3.1	Use Case Diagram for User Management	7
2	Fig 3.2	Use Case Diagram for Admin Management	9
3	Fig 3.3	Activity Diagram for User Activity	11
4	Fig 3.4	Activity Diagram for Admin Activity	13
5	Fig 3.5	All Tables of ReviewBD Database	16
6	Fig 3.6	This Admin Table Containing Admin Information	17
7	Fig 3.7	This Table Contains all Information of Users	17
8	Fig 3.8	This Table Contains all Posts of Users	18
9	Fig 3.9	This Table Contains all comments of Users	18
10	Fig 3.10	This Table Contains all Subcategories Information	19
11	Fig 4.1	Home Page	20
12	Fig 4.2	Mobile View	21
13	Fig 4.3	Login Page	23
14	Fig 4.4	Sign Up Page	23
15	Fig 4.5	After Login	24
16	Fig 4.6	Profile	24
17	Fig 4.7	New Review	25
18	Fig 4.8	Category Wise Post	25
19	Fig 4.9	Full Post	26
20	Fig 4.10	comment	27
21	Fig 4.11	Notice Board	27
22	Fig 4.12	Admin Sign in	28
23	Fig 4.13	Admin Home Page	28
24	Fig 4.14	Manage Users	29
25	Fig 4.15	Manage Posts	29
26	Fig 4.16	Manage Comments	30
27	Fig 4.17	Notice Post	30

# Chapter 1

# Introduction

A review website is that kind of website where you can find some reviews on various categories given by general people. Review-BD is the same. But unlike other review website Review-BD gives users to post their own review. For that it has registration system for the the users. Users will post their review which will show in the main page of the website. User can post these reviews category wish. They can read any review of other real people who posted it. There is also search option to search any kind of review they want to read and they can browse posts using the category option.

Finally we have built Admin panel where Admin can take action against violators, violence posts and violence comments. Moreover, in our admin panel Admin can see the total number of users have been assigned and total number of posts have been posted.

#### 1.1 Motivation:

For our project we consider to develop this review website for two reasons.

- 1. There are lots of websites on different topic but there is no website that will give us a platform for all kind of reviews.
- 2. There are no good review websites that will provide reviews related to Bangladeshi products.

#### 1.2 Purpose of the project:

To change the concept of review system that exists. Giving people a great experience about anything they want to consume.

# 1.3 Objective:

A review website where people can register, post and view others review to get an idea about what they are going to consume.

## 1.4 Outline:

- > Introduction
- > The system
- > Design Specification
- > Code Specification
- > Future Work
- > Conclusion

# Chapter 2

# The System

#### 2.1 User Activities:

There are two kind of user of this system.

- 1. User who have an account.
- 2. User who does not have an account.

## User who have an account:

- 1. They can read any post including categorical post feature.
- 2. They can comment on any post
- 3. They can report a post
- 4. They can give a review. Using the Write Review option.
- 5. They have their own profile
- 6. They can search
- 7. They can share to social network like Facebook

## User who don't have an account:

- 1. They can read any post including categorical post feature.
- 2. They cannot comment on anything.

- 3. They can register to become a member and get all the features that are available for the user who have an account.
- 4. They can search.
- 5. They can share to social network like Facebook.

## 2.2 Admin Activities:

For admin there are different pages where

- 1. Admin can logging
- 2. Manage users posts
- 3. Manage users ids
- 4. Manage user comments
- 5. See total post and users and so on.

# **Chapter 3**

# **Requirement Analysis**

The website required the following requirement. There are mainly two actors such as user and admin.

## 3.1: Data Requirement

During the requirement analysis the following data have been identified as data requirement.

- The users can read any post on the site and share it to the Facebook.
- If the users want to give their own post or comment to any post they need to login or create a new account.
- Logged in users can post and comment. They will have their own profile and they can upload their images.
- Logged in users can report any post.
- When users are giving a post, he must select a category and give some tag on this. He may choose some subcategory to make the post more specific.
- Any visitor can see the notice.
- Admin will login to the admin panel to manage the website.
- He can see how many post or users are there.
- He can delete any user.
- He can delete any post.
- He can delete any comment.

• Admin can give any notice regarding the website.

# 3.2: Physical Design

The physical design relates to the actual input and output processes of the system. This is laid down in terms of how data is input into a system, how it is verified or authenticated, how it is processed, and how it is displayed as In Physical design; the following requirements about the system are decided.

- Input requirements
- Output requirements
- Storage requirement
- Processing Requirements

## 3.3 Use case Diagrams

## 3.3.1 Use Case Diagram for User:

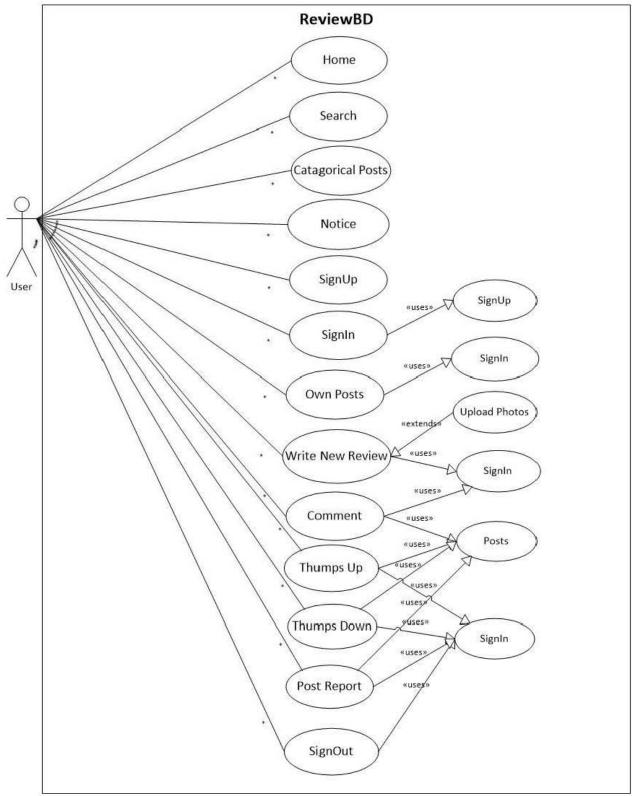


Fig 3.1: Use Case Diagram for User Management.

**Description:** This is the Use Case Diagram of a user. This diagram shows the interaction between User and the site.

- **Home:** Users can go to home page and can see all contents of the homepage.
- **Search:** Using search option user can find any of his/her desired post.
- Categories: By using categorical post Users can find post by category. User doesn't need to go through all posts.
- ❖ Notice: Users can see the notice which would have posted by admin.
- ❖ **Sign up:** To become a registered member Users have to be registered.
- ❖ Sign-in: To write a new review or put a comment on someone posts, user has to be logged in. Here is a Uses use case included where base case is depends on the Uses use case. Without Uses use case the base can't go through the sign in.
- ❖ Own Posts: So far you have been posted review on our site you can see those posts but you have to be registered member of this site. Therefore, Uses use case is included here.
- ❖ Write new review: Users can write a new review for the site. Here is included another use case name is Extend use case which is depend on the base case. It is opposite to Uses use case.
- **Comment:** Users can put comment on the posts but User has to be logged in.
- ❖ **Sign-out:** If you are not logged in how can you sign out from the system. Therefore base case is depends on the Uses use case.

\*

## 3.3.2 Use Case Diagram for Admin:

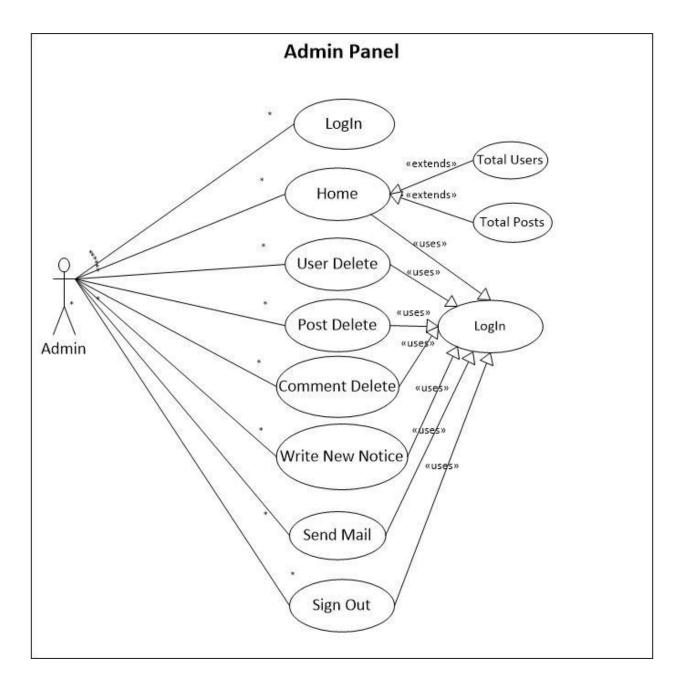


Fig 3.2: Use Case Diagram for Admin Management.

**Description:** This is the Use Case Diagram of an Admin. This diagram shows the interaction between Admin and the Admin Panel.

**Login:** Admin can log in to the Admin panel.

- ❖ Home: Admin can go through the home page contents. Here are some extending use cases whose are completely depend on home page. Moreover, there is included a Uses use case as well.
- **Users Delete:** Admin can take action against violators.
- **Posts Delete:** Admin can delete post which posts are irrelevant according to our site.
- **Comments Delete:** Admin can take action against violence comments.
- ❖ **Sign out:** Final step is sign out option for the Admin.

## 3.4 Activity Diagrams

Let's start by describing the basic notation that I've used in Figures 3.3 and 3.4:

- ❖ Initial node. The filled in circle is the starting point of the diagram. An initial node isn't required although it does make it significantly easier to read the diagram.
- Activity final node. The filled circle with a border is the ending point. An activity diagram can have zero or more activity final nodes.
- **Activity**. The rounded rectangles represent activities that occur.
- \* Flow/edge. The arrows on the diagram. Although there is a subtle difference between flows and edges I have never seen a practical purpose for the difference although I have no doubt one exists. I'll use the term flow.
- Fork. A black bar with one flow going into it and several leaving it. This denotes the beginning of parallel activity.
- ❖ Join. A black bar with several flows entering it and one leaving it. All flows going into the join must reach it before processing may continue. This denotes the end of parallel processing.
- ❖ **Decision**. A diamond with one flow entering and several leaving. The flows leaving include conditions although some modelers will not indicate the conditions if it is obvious.
- ❖ Merge. A diamond with several flows entering and one leaving. The implication is that one or more incoming flows must reach this point until processing continues, based on any guards on the outgoing flow.

# 3.4.1 Activity Diagram for User.

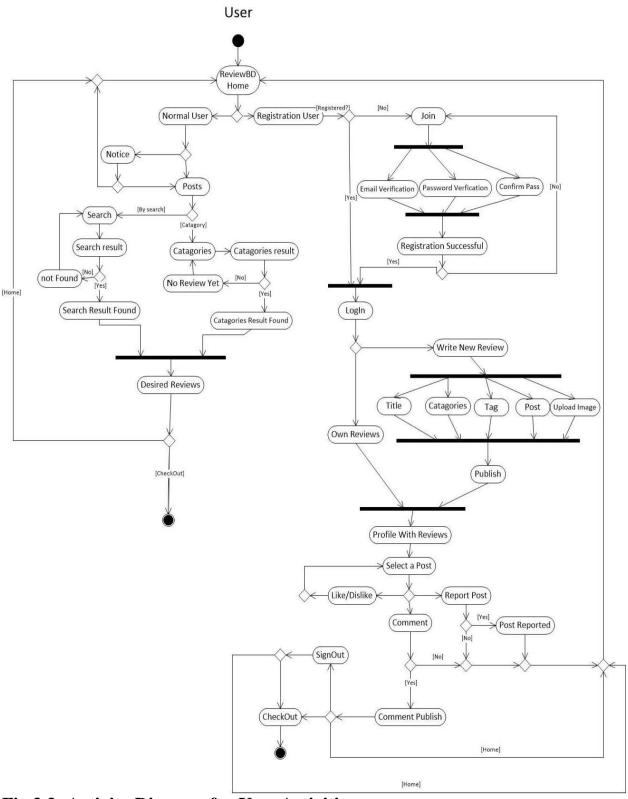


Fig 3.3: Activity Diagram for User Activities.

**Description:** This is the Activity Diagram of a User. Here we have showedsome activities about normal users and logged in users. The only difference between them, logged in user can go through in all sections as well as a normal user whatever does but normal users have some restrictions to go through in all sections.

# 3.4.2 Activity Diagram for Admin:

# Admin Panel Sign in page Email verification Password verification [No] Sign in [Yes] Home Page signcut Notice Send Mail User Deleted Users Delete [No] Users Posts Delete Post validation Subject validation Comments Delete Post Deleted Publish Comment Deleted [Yes] Successfully written

Fig 3.4: Activity Diagram for AdminActivities.

sign out

Signout

**Description:** This Activity diagram shows how the admin interact with different activities and

how they jump one step to another step additionally come back to home page and sign out from

the system.

3.5 Software Requirement:

To implement this web application any technologies that are used are open sources. We are

discussing about them below.

3.5.1 HTML:

Html is a markup language for describing the web documents. In our website we use HTML5.

Every web page you see on the Internet, including this one contains HTML code that helps

format and show text and images in an easy to read format. Without HTML a browser would not

know how to format a page and would only display plain text with no formatting that contained

no links. [1]

3.5.2 CSS:

We use CSS3 to give our HTML a shape. CSS stands for cascading style sheet. [2]

3.5.3 BOOTSTRAP [Version: 2]:

Bootstrap is the most popular HTML, CSS, and JS framework for developing responsive, mobile

first projects on the web. Bootstrap makes front-end web development faster and easier. It's

made for folks of all skill levels, devices of all shapes, and projects of all sizes. [3]

3.5.4 JavaScript:

JavaScript is the programming language of HTML and the Web Programming makes computers

do what you want them to do. We use JavaScript for our dropdown menu using bootstrap. [4]

**3.5.5 JQuery:** 

We used jQuery for our subcategories dropdown form. It is a framework of core JavaScript. [5]

3.5.6 PHP [Version: 5.4.16]:

14

PHP is probably the most popular scripting language on the web. It is used to enhance web pages. With PHP, you can do things like create username and password login pages, check details from a form, create forums, picture galleries, surveys, and a whole lot more. If you've come across a web page that ends in PHP,

Then the author has written some programming code to liven up the plain, old

HTML. PHP is known as a server-sided language. That's because the PHP doesn't get executed on your computer. But on the computer you requested the page from. The results are then handed over to you, and displayed in your browser. [6]

## 3.5.7 PHP CodeIgniter Framework [Version: 2.2.2]:

CodeIgniter is an Application Development Framework - a toolkit - for people who build web sites using PHP. Its goal is to enable to develop projects much faster than you could if you were writing code from scratch, by providing a rich set of libraries for commonly needed tasks, as well as a simple interface and logical structure to access these libraries. Code Igniter lets you creatively focus on your project by minimizing the amount of code needed for a given task. [7]

## 3.5.8 Apache Server (XAMPP)[Version: 1.8.2]:

The Apache HTTP Server, commonly referred to as Apache is a <u>web server</u> application notable for playing a key role in the initial growth of <u>the World Wide Web</u>. Apache is developed and maintained by an open community of developers under the auspices of the <u>Apache Software Foundation</u>. Most commonly used on a <u>Unix-like</u> system, the software is available for a wide variety of <u>operating systems</u>, including <u>Unix</u>, <u>FreeBSD</u>, <u>Linux</u>, <u>Solaris</u>, <u>Novell NetWare</u>, <u>OS X</u>, <u>Microsoft Windows</u>, <u>OS/2</u>, <u>TPF</u>, <u>OpenVMS</u> and <u>eComStation</u>. Released under the <u>Apache License</u>, Apache is <u>open-source software</u>.

#### 3.5.9 Text-Editor (Sublime Text)[Version: 2.0.2]:

Sublime Text is the web development tool that lets you efficiently design, develop and maintain standards-based websites and applications. Sublime text provides a powerful combination of visual layout tools, application development features, and code editing support.

#### 3.5.10 MySQL [Version: 5.6.16]:

MySQL is an open-sourcerelational database management system (RDBMS). In July 2013, it was the world's second mostwidely used RDBMS, and the most widely used open-source client–server RDBMS. It is named after co-founder Michael Widenius's daughter, my. The SQL acronym stands for Structured Query Language. The MySQL development project has made its source code available under the terms of the GNU General Public License, as well as under a variety of proprietary agreements. We used MySQL for our database management system. [8]

#### 3.6 Database Design:

We have total 6 database tables. They are given below.

#### 3.6.1 List of all tables:



Fig 3.5: All tables of reviewBD database.

#### 3.6.2 Admin table:

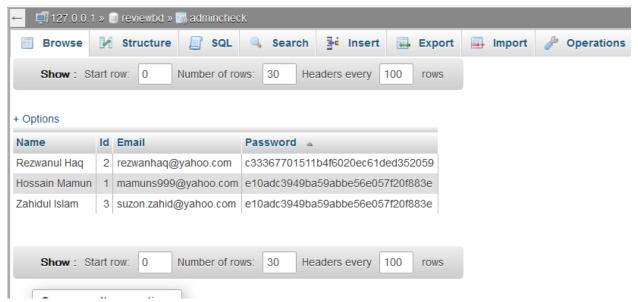


Fig 3.6: This is admin table containing admin information.

#### 3.6.3 Sign Up Table:

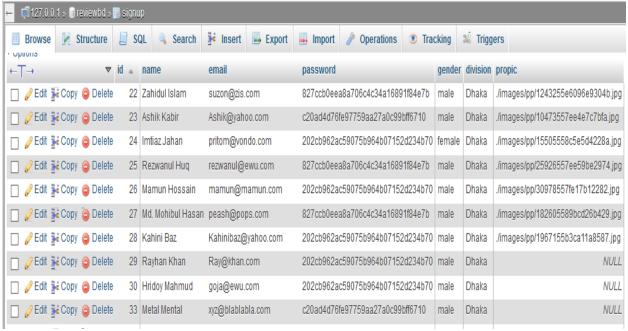


Fig 3.7: This table contains all information of users.

## 3.6.4 Posts Table

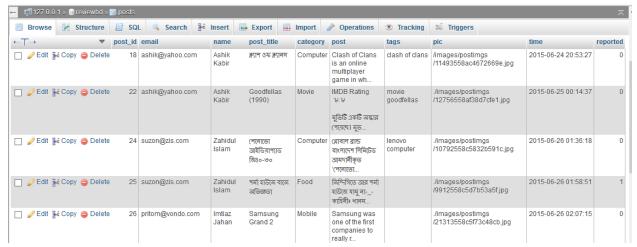


Fig 3.8: This table contains all posts of the website.

#### 3.6.5 Comments Table:

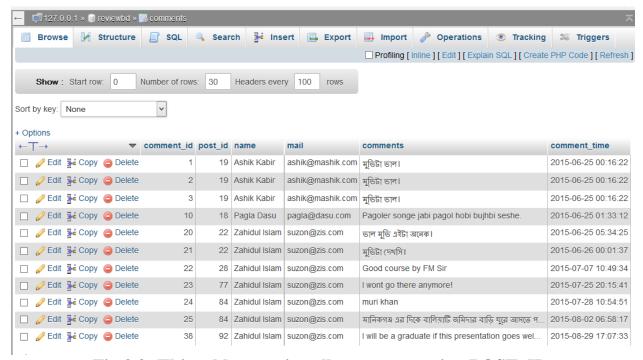


Fig 3.9: This table contains all comments using POST\_ID.

## 3.6.6 Subcategories:



Fig 3.10: This table contains all subcategories information.

# **Chapter 4**

# **Design Specification**

## 4.1 Interface:

In information technology, the user interface (UI) is everything designed into an information device with which a human being may interact. We design our website user friendly. This website is fully responsive for mobile users.

## 4.2 User Interface:

## **4.2.1 Home Page:**

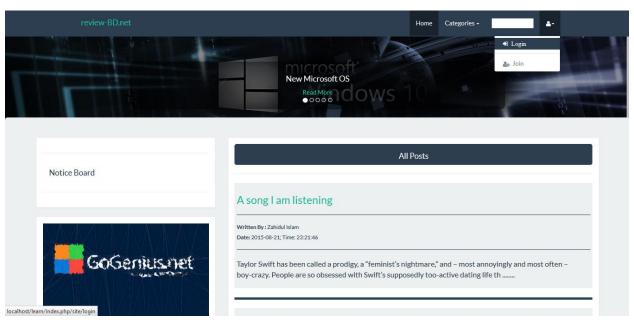


Fig 4.1: Home Page

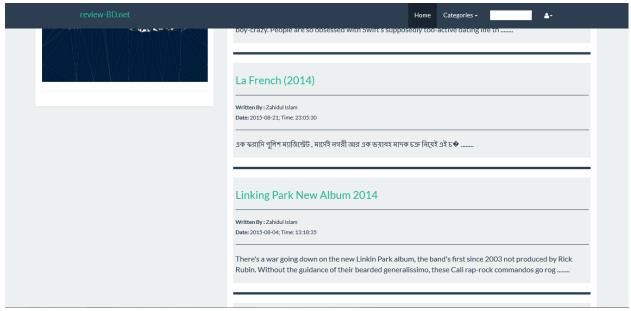


Fig 4.1: Home Page

# 4.2.2 Mobile View:

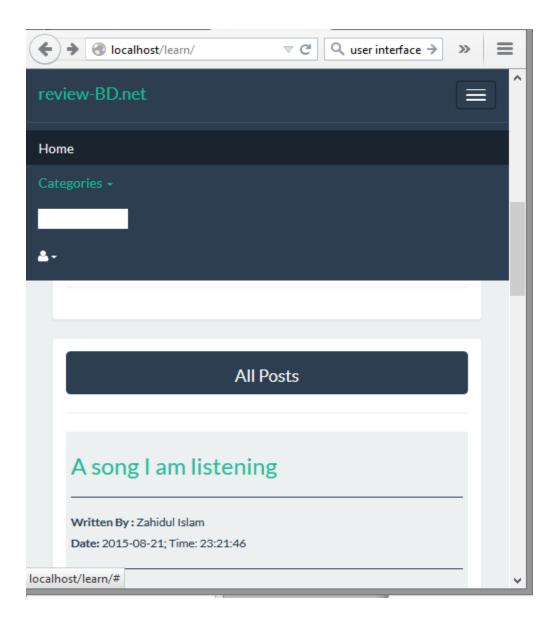


Fig 4.2: Mobile View

# 4.2.3 Login Page:

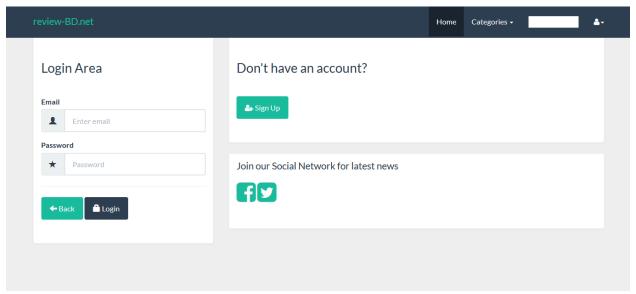


Fig 4.3: Login Page

# 4.2.4 Signup Page:

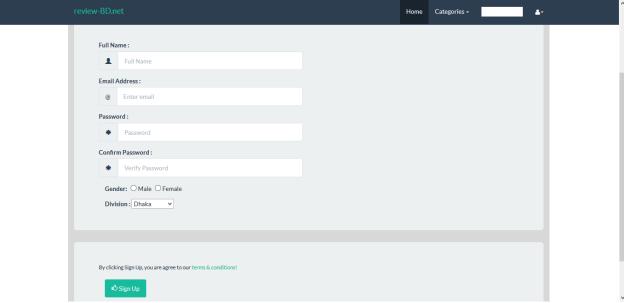


Fig 4.4: Signup Page

# 4.2.5 AfterLogin:

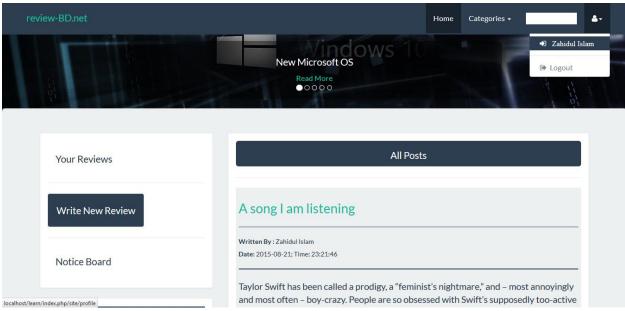


Fig 4.5: After Login

## **4.2.6 Profile:**

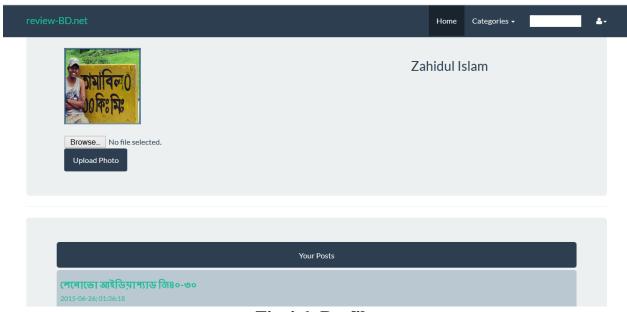


Fig 4.6: Profile

## 4.2.7 New Review:

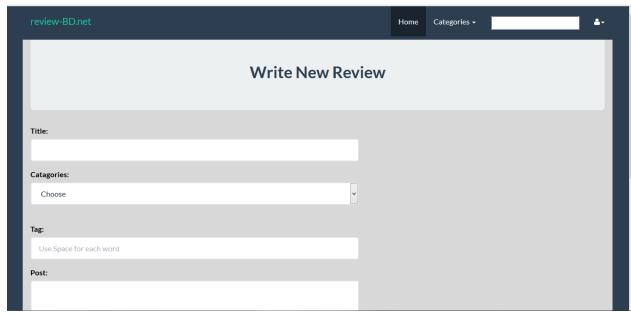


Fig 4.7: New Review

## **4.2.8 Category Wise Post:**

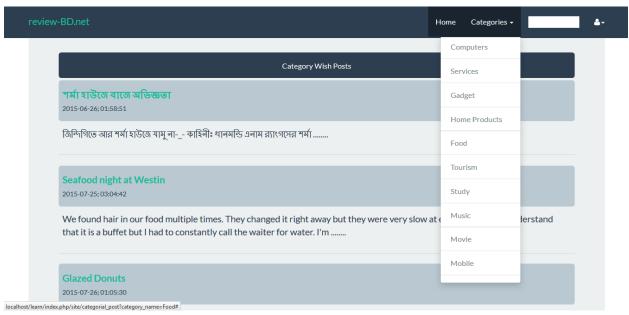


Fig 4.8: Category Wise Post

## **4.2.9 Full Post:**

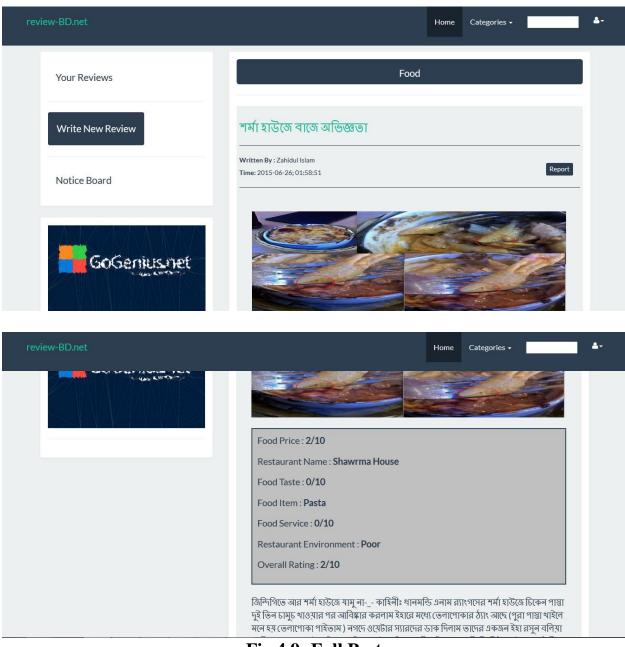


Fig 4.9: Full Post

## **4.2.10 Comment:**

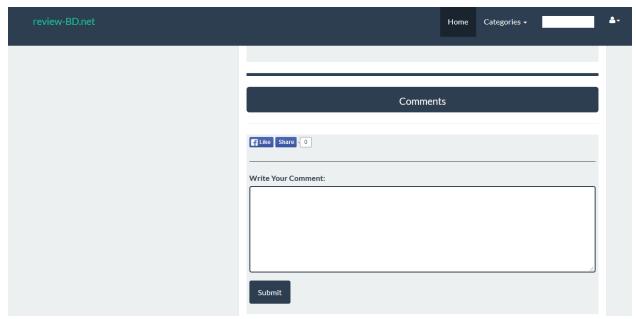


Fig 4.10: Comment

# **4.2.11 Notice Board:**

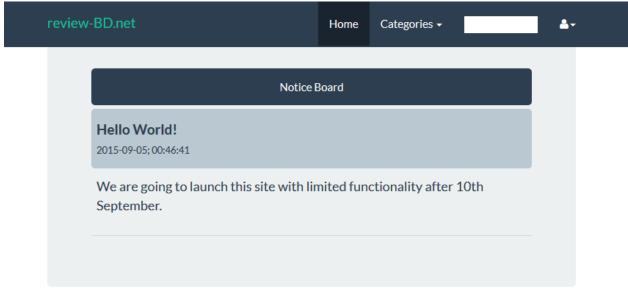


Fig 4.11: Notice Board

# 4.2.12 Admin Sign in:



Fig 4.12: Admin Sign in

### 4.2.13 Home:



Fig 4.13: Admin Home Page

### 4.2.14 Manage Users:

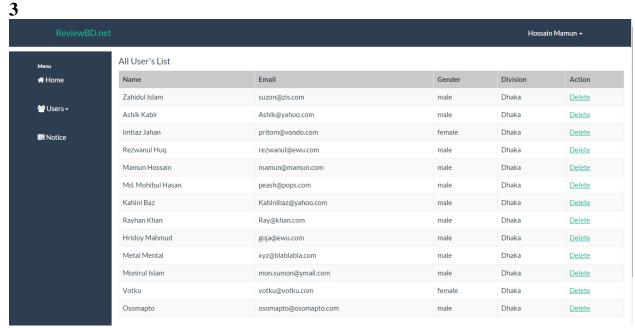


Fig 4.14: Manage users

### 4.2.15 Manage Posts:



Fig 4.15: Manage Posts

#### 4.2.16 Manage Comments:

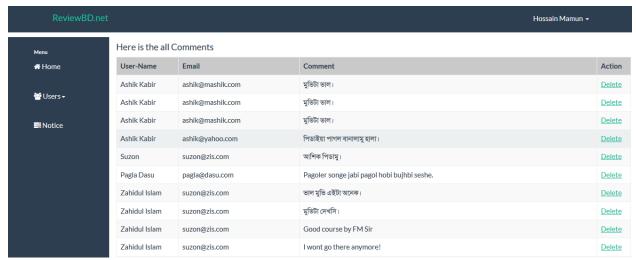


Fig 4.16: Manage Comments

#### 4.2.17 Post Notice

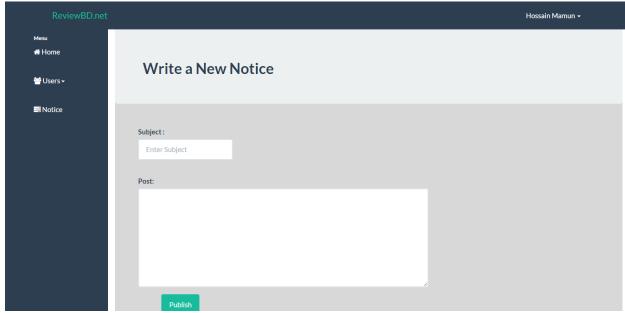


Fig 4.17: Notice Post

## Chapter 5

## **Future Work**

We will include lots of more categories based on user demands like book review and so on. Currently our database is not that dynamic, we will make it more efficient. However we will include email account verification. Because of 'localhost' SMTP protocol error, the email system is not working. We will include own rating system instead of **Facebook like API** so that we can use that to understand the user behavior using the data mining process. We will also build a monitoring system to see if a post is fraud or not.

# Chapter 6

## **Conclusion**

Bangladesh is a developing country. There are no online facilities to promote her own products by the consumers. We happen to see a lot of advertises of various products but they are busy in self-admiration. What is good what is bad is decided by the consumers. So if the consumers get the opportunity to tell what is good and what is bad, life would be so simple and the products companies will give more attention to make quality products. We are giving our users an online platform of "Word of Mouth" Marketing.

# **Appendix**

In MVC framework we have Model for database, View for user view and Controller to control Model and View. Here we are showing the main function of the control.

#### 5.1 Home Page:

```
public function index(){
                   $this->load->model('model_users');
                   //-----Pagination-----
                   $this->load->library('pagination');
                   $config['base_url'] = site_url('site/index');
                   $config['total_rows'] = $this->db->get('posts')->num_rows();
                   $config['uri_segment'] = 3;
                   $config['per_page'] = 5;
                   $config['full_tag_open'] = "";
                   $config['full_tag_close'] ="";
                   $config['num_tag_open'] = '';
                   $config['num_tag_close'] = '';
                   $config['cur_tag_open'] = "<a
href='#'>";
                   $config['cur_tag_close'] = "<span class='sr-only'></span></a>";
                   $config['next tag open'] = "";
                   $config['next_tagl_close'] = "";
                   $config['prev_tag_open'] = "";
                   $config['prev_tagl_close'] = "";
                   $config['first_tag_open'] = "";
```

```
$config['first_tagl_close'] = "";
                      $config['last tag open'] = "";
                      $config['last_tagl_close'] = "";
                      $this->pagination->initialize($config);
                      $pag = $this->db->order_by("post_id", "desc")->get('posts',
$config['per_page'], $this->uri->segment(3));
              $table_data_home['allposts'] = $pag->result();
                     //----end pagination-----
       /*$table_data_home['allposts'] = $this->model_users->get_all_posts();*/
                      $this->load->view('my_site',$table_data_home);
       }
5.2 Login Page:
public function login()
       {
              $data['title']='Login';
              $this->load->view('login/login',$data);
       }
public function login_validation()
       {
              $this->load->library('form_validation');
              $this->form_validation-
>set_rules('email', 'Email', 'required|trim|xss_clean|callback_validate_credentials'); //xss prevent
cross site scripting (hack er jonno use kore cross site scripting)
               $this->form_validation->set_rules('password','Password','required|md5|trim');
```

```
if($this->form_validation->run())
              {
                     //Setting up the SESSION DATA
                     $mail = $this->input->post('email');
                     //$this->profile($mail);
                     $sql = "SELECT name from signup WHERE email = "".$mail."' LIMIT
1";
                     $result = $this->db->query($sql);
                  $row = $result->row();
                     $data=array(
                      'email' => $this->input->post('email'),
                      'name' => $row->name,
                     'is_logged_in' => 1
                     );
                     $this->session->set_userdata($data);
                     redirect('site');
              }
              else{
                            $this->load->view('login/login');
                     }
       }
5.3 Signup:
public function signup()
                                   //=====>>> SIGN UP
```

```
{
               $this->load->view('signup/signup');
public function signup_validation()
       {
               $this->load->library('form_validation');
               $this->form_validation-
>set_rules('email', 'Email', 'required|trim|valid_email|is_unique[signup.email]');
               $this->form_validation->set_rules('password','Password','required|trim');
               $this->form_validation->set_rules('cpassword','Confirm
Password', 'required|trim|matches[password]');
               $this->form_validation->set_message('is_unique', 'The given email address
already exits.');
             if($this->form_validation->run()){
                $this->load->model('model_users');
                if($this->model_users->add_user())
                      {
                             /*echo "hi ".$this->input->post('name')." Registred successfully"
;*/
                              echo"<script language='javascript'>
              alert('Registration Successfull! Please Login...');
               window.location.href = 'login';
               </script>
```

```
}
               else
                      {
                             echo "Registration failed";
                      }
               }else{
                              $this->load->view('signup/signup');
                      }
       }
5.4 Logout:
public function logout(){
               $this->session->sess_destroy();
               redirect('site');
5.5 Profile:
public function profile(){
               if($this->session->userdata('is_logged_in')){
               $this->load->model('model_users');
               $data = $this->model_users->show_pp();
               //print('/uploads/'.$data);
               $img = base_url().$data;
               $table_data['allposts'] = $this->model_users->get_user_posts();
               $pass_the_img = array('img' => $img);
               $data = array_merge($pass_the_img, $table_data);
```

```
$this->load->view('profile/profile', $data);
                      else{
                                     echo "You are not authorized...";
                             }
               }
              public function save_pp(){
                      $url = $this->do_upload();
                      $this->load->model('model_users');
                      if(!$this->model_users->save_pp_model($url))
                      {
                             echo "Uploaded successfully";
                             redirect('site/profile');
                      }
              else
                             echo "Upload failed";
                      }
private function do_upload(){
                      $type = explode('.', $_FILES["pic"]["name"]);
                      $type = $type[count($type)-1];
                      $url = "./images/pp/".uniqid(rand()).'.'.$type;
                      if(in_array($type, array("jpg","jpeg","gif","png"))){
                             if(is_uploaded_file($_FILES["pic"]["tmp_name"])){
                                     if(move_uploaded_file($_FILES["pic"]["tmp_name"],
$url))
```

```
{
                                             return $url;
                                     }
                              }
                                     return "";
                                     }
                      }
                      function show_pp()
                              $this->load->model('model_users');
                              $data = $this->show_pp();
5.6 Write New Review:
public function write_new_blog(){
                      if($this->session->userdata('is_logged_in')){
                              $this->load->view('newblog/newblog');
                      }
                      else echo "You are not authorized to see this page. Please login! ";
                      }
                   public function post_new_blog(){
                      $this->load->library('form_validation');
                      $this->form_validation->set_rules('blog_post','Post','required');
                      $this->form_validation->set_rules('blog_title','Title','required|trim');
                      $this->form_validation->set_rules('tag','Tag','required');
                      $this->form_validation->set_rules('categories','Categories','required');
                      if($this->form_validation->run()){
                      $post_img_url = $this->post_img_do_upload();
```

```
$this->load->model('model_users');
                      if($this->model_users->write_new_post($post_img_url))
                             echo "Your post has been published successfully";
                              redirect('site/profile/profile');
                      }
                      else
                             {
                                     $this->load->view('newblog/newblog');
                             }
       }
       private function post_img_do_upload(){
                      $type = explode('.', $_FILES["pic"]["name"]);
                      $type = $type[count($type)-1];
                      $url = "./images/postimgs/".uniqid(rand()).'.'.$type;
                      if(in_array($type, array("jpg","jpeg","gif","png"))){
                             if(is_uploaded_file($_FILES["pic"]["tmp_name"])){
                                     if(move_uploaded_file($_FILES["pic"]["tmp_name"],
$url))
                                     {
                                            return $url;
                                     }
                             }
return "";
                                     }
```

```
5.7 Categorical Post:
public function categorial_post(){
                            $data['category_name'] = $_GET['category_name'];
                            $for_categort_page_title = $_GET['category_name'];
                            $this->load->model('model_users');
                            $table_data_category['allposts'] = $this->model_users-
>model_for_category_post($data);
                            $this->load->view('category post/categorial post',
$table_data_category);
                            }
5.8 Viewing a complete post:
public function full_post(){
                                   $data['postID'] = $_GET['post_id']; // home page theke
URL er maddhome $post id variable ta nie aschi
                                   $this->load->model('model_users');
                                   $whole_single_post['single_post'] = $this->model_users-
>get_whole_single_post($data);
                                   $sub_categories['sub_categories'] = $this->model_users-
>get_sub_categories($data);
                                   $post_comments['all_comments'] = $this->model_users-
>get_all_comments($data);
                                   $pass_the_array_of_post_and_comments =
array_merge($whole_single_post, $post_comments, $sub_categories, $data);
                                   $this->load-
>view('post_view/post',$pass_the_array_of_post_and_comments);
```

```
}
5.9 Comment:
public function publish_comments(){
                                   $this->load->model('model_users');
                                   $this->model_users->insert_comment();
5.10 Report Count:
public function report_count(){
                            $post_id = $_POST['report'];
                            value = 1;
                            /*echo $post_id ; echo $value;*/
                            echo"<script language='javascript'>
              alert('Post Reported');
              window.history.go(-1);
              </script>
                            $this->load->model('model_users');
                            $this->model_users->update_post_report($value,$post_id);
                            }
5.11 Search:
public function search(){
                            $search_words = $_POST['search'];
                            $search_words = trim($search_words);
                            $spliting_search_words = explode(" ", $search_words);
```

```
$this->load->model('model_users');
                             $table_data_search['search_result'] = $this->model_users-
>search_function($spliting_search_words);
                             $this->load->view('search/search', $table_data_search);
                     }
5.12 Notice Board:
public function notice_board(){
                             $this->load->model('model_users');
                             $notice['notice_post'] = $this->model_users->get_notice();
                             $this->load->view('notice/notice', $notice);
5.13 Home (Admin Panel):
public function index(){
              $this->load->model('admincheck_model');
              if($this->admincheck_model->is_admin_logged_in()){
                     $total_user=$this->admincheck_model->user_count();
                     $total_post=$this->admincheck_model->post_count();
                     $data['cal']=$this->calendar->generate();
                     $data['homepage']='homepage';
                     $data['home']='Home';
                     $data['userlist']=$total_user;
                     $data['postcount']=$total_post;
              $this->load->view('dashboard_layout',$data);
              }
              else{
                     $this->load->view('admin_view');
```

```
public function validation(){
     $this->form_validation->set_rules('email', 'Email', 'required|valid_email');
              $this->form_validation->set_rules('pword', 'Password', 'required');
              if ($this->form_validation->run() == FALSE)
              $this->load->view('admin_view');
       }
else
           $result=$this->admincheck_model->admin_check();
                      if($result){
                             redirect('dashboard_con');
                      }
                      else{
                             $data=array();
                             $data['error_login']='Username or Password is invalid!';
                             $this->load->view('admin_view',$data);
                      }
       }
```

### **5.14 Logout (Admin Panel):**

```
public function logout(){
         if($this->admincheck_model->is_admin_logged_in()){
              $this->session->unset_userdata('current_admin_id');
              $this->session->unset_userdata('current_admin_name');
              $this->session->sess_destroy();
              redirect('admin_con/?logout=success');
       }
       else{
              $this->load->view('admin view');
       }
       }
5.15 All Users (Admin Panel):
public function all_users(){
         $this->load->model('admincheck_model');
         $data['allUsers']='allUsers';
         $data['manage_users']='Users List';
         $data['allUserData']= $this->admincheck_model->all_user_list();
              $this->load->view('dashboard_layout',$data);
}
5.16 Delete User (Admin Panel):
public function user_delete($id){
        if ($this->admincheck_model->user_delete($id)) {
              redirect('dashboard_con/all_users');
        }
```

```
else{
              redirect('dashboard_con');
        }
}
5.17 All Posts (Admin Panel):
public function all_posts(){
         $this->load->model('admincheck_model');
         $data['allPosts']='allPosts';
         $data['user_post']='Users Post';
         $data['allUserPost']= $this->admincheck_model->all_post_list();
              $this->load->view('dashboard_layout',$data);
}
#post delete
public function post_delete($id){
        if ($this->admincheck_model->post_delete($id)) {
              redirect('dashboard_con/all_posts');
        }
else{
              redirect('dashboard_con');
        }
}
5.18 All comments (Admin Panel):
#all Comments
```

```
public function all_comments(){
         $this->load->model('admincheck model');
         $data['allComments']='allComments';
         $data['user_comment']='Users Comment';
         $data['allUserComment']= $this->admincheck_model->all_comment_list();
              $this->load->view('dashboard_layout',$data);
}
#comment delete
public function comment_delete($id){
        if ($this->admincheck_model->comment_delete($id)) {
              redirect('dashboard_con/all_comments');
        }
        else{
              redirect('dashboard_con');
        }
}
5.19 Notice Board:
public function notice(){
       $data['Notice']='Notice';
       $data['notice']='Write New Notice';
       $this->load->view('dashboard_layout',$data);
}
public function notice_validation(){
$this->form_validation->set_rules('subject', 'Subject', 'required');
$this->form_validation->set_rules('notice_post', 'Text', 'required');
```

## Reference

- [1] http://www.w3schools.com/htmL/html\_basic.asp, July 20, 2015
- [2]http://www.w3schools.com/css/css\_intro.asp, July 22, 2015
- [3]http://getbootstrap.com/, August 01, 2015
- [4]http://www.w3schools.com/js/default.asp, August 05, 2015
- [5]http://www.w3schools.com/jquery/default.asp, August 08, 2015
- [6] http://www.php.net, PHP: Hypertext Preprocessor, August 15, 2015
- [7] http://www.codeigniter.com/user\_guide/general/controllers.html, August 18, 2015
- [8]https://en.wikipedia.org/wiki/MySQL, July 30, 2015